


Stone Care Solutions

Geramic Tile Gare











... a complete system for surface preparation, surface repair and stain removal, protection and maintenance of glazed and unglazed ceramic tile, porcelain tile and grout surfaces.









Follow the simple steps below to beautifully restore ceramic tile floors:

PROCESS

Step 1: Surface Preparation

Deep scrubbing floor removes embedded soil from tile / grout. Prepares tile surface for repair and re-glazing.

Step 2: Stain Removal

Scouring crème removes stains from ceramic tile surface. Also gets deep into pores of grout to restore natural color of grout.

Step 3: Surface Repair / Surface Re-Glazing

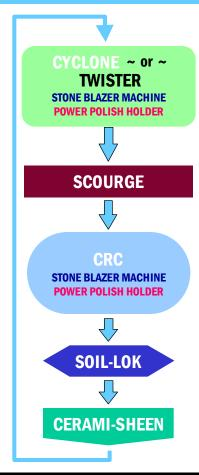
Selected abrasives in convenient creme form will remove scratches in surface, restore and re-glaze ceramic tile. Brush action from POWER POLISH™ Brush & Pad Holder will remove embedded soils in grout. Rejuvenates entire floor surface.

Step 4: Surface Protection

Seals pores of grout while allowing vapor transmission. Keeps moisture from penetrating grout, preventing accompanying soil from staining and contaminating grout.

Step 5: Routine Maintenance

For daily, routine cleaning. Removal of greasy, sticky soil from floors.



CYCLONE"

Intensive Ceramic Tile/Grout Cleaner



Code: 2516 4x1 Gal. Cases

A heavy duty alkaline cleaner for removal of ingrained dirt and grease and wax in all unglazed ceramic and porcelain tiles. Very effective grout cleaner for all nonpolished ceramic, porcelain and stone installations.

TWISTER TO

Grout Film Remover/Cleaner



Code: 2517 4x1 Gal. Cases

A highly concentrated, fast acting, acid based cleaner for use on unglazed ceramics. Twister removes grout and mortar residues, lime and hard water mineral deposits, efflorescence, surface rust and heavy construction dirt.

SCOURGE

Ceramic Crème Cleanser



Code: 2520 12 - 32 oz.

A scouring cleaner for ceramic tile, porcelain tile, mosaic tile, vitrified porcelain, marble and glazed ceramic showers. Also effective on sinks and faucet fixtures.

Surface Repair | Reglazing

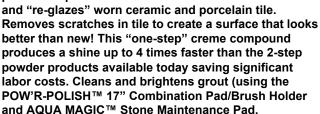


Ceramic Restoration Creme



Code: 2527 12 - 32 oz. Bottle Case

Utilizing the NCL STONE BLAZER™ Ultimate Duty Stone Maintenance Floor Machine, this product re-polishes



SURFACE PROTECTION

SOIL-LOK M

Penetrating Grout Sealer



Code: 2521 12 - 32 oz. Bottle Case

A water based penetrating sealer that repels oil, dirt and moisture from grout. Detergent washable, this product will keep grout looking like new. Does not change the original color of grout. SOILLOK allows for vapor transmission to prolong grout life. Can be use indoors or outdoors. No hazardous fumes or obnoxious odors.

DAILY CLEANING

CERAMI-SHEEN M

Daily Ceramic Tile Cleaner



Code: 2519 4x1 Gal. Cases

A pH neutral, concentrated cleaner for all types of glazed and unglazed ceramic tile, porcelain and monocottura tile surfaces. Leaves surfaces clean and sparkling with no residue. An excellent choice for cleaning ceramic tile in foyers, lobbies, corridors, showrooms and many other areas.

MAINTENANCE EQUIPMENT

STONE BLAZER

Ultimate Duty Stone Restoration Machine

Features a fan-cooled, completely enclosed 1.5 horse power motor that resists dust and moisture penetration and is ideal for use in harsh conditions such as ceramic maintenance.

Code: 2530

POWER POLISH ^M

17" Combination Pad & Brush Holder

Designed for use with the STONE BLAZER™
Machine and CRC Ceramic Restoration Creme.
The ceramic surface is polished while flexible bristles effectively clean grout. Shown with AQUA MAGIC™ Stone Maintenance Pad.





National Chemical Laboratories, Inc.

401 North 10th Street • Philadelphia, PA 19123 1-800-NAT-CHEM • FAX (215) 922-5517

www.nclonline.com • www.stonecaresolutions.com